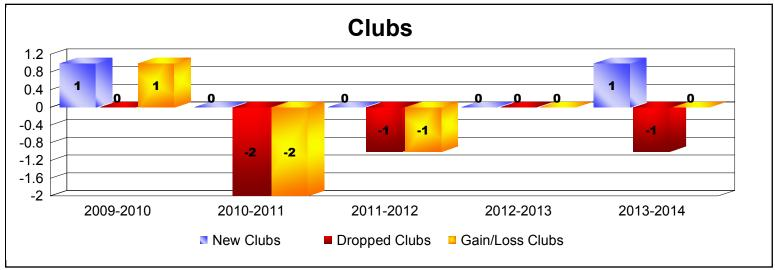
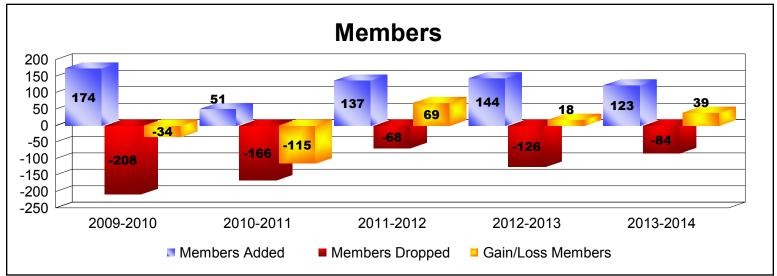
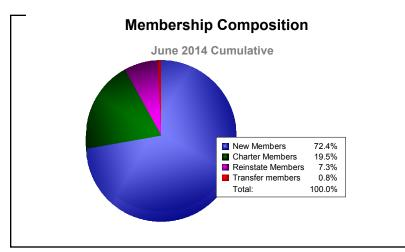
District LA 1

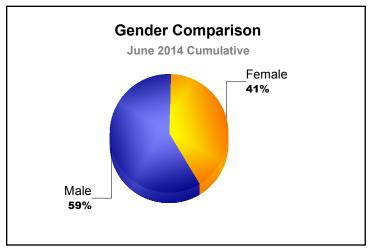
As of June 2014 Cumulative

Year	New Clubs	Dropped Clubs	Gain/ Loss Clubs	New Members	Charter Members	Reinstate Members	Transfer Members	Total Member Added	Total Members Dropped	Gain/ Loss Members
2009-2010	1	0	1	84	29	58	3	174	-208	-34
2010-2011	0	-2	-2	46	0	4	1	51	-166	-115
2011-2012	0	-1	-1	97	0	38	2	137	-68	69
2012-2013	0	0	0	135	0	5	4	144	-126	18
2013-2014	1	-1	0	89	24	9	1	123	-84	39
Average	0	-1	0	90	11	23	2	126	-130	-5









MBR0065 Page 1 of 1 9/2/2014 12:32:38PM